

E ESTATEOLOGY

Ashbee House, Portman Place, Bethnal Green, London Guide Price: £180,000 - £204,000 년년



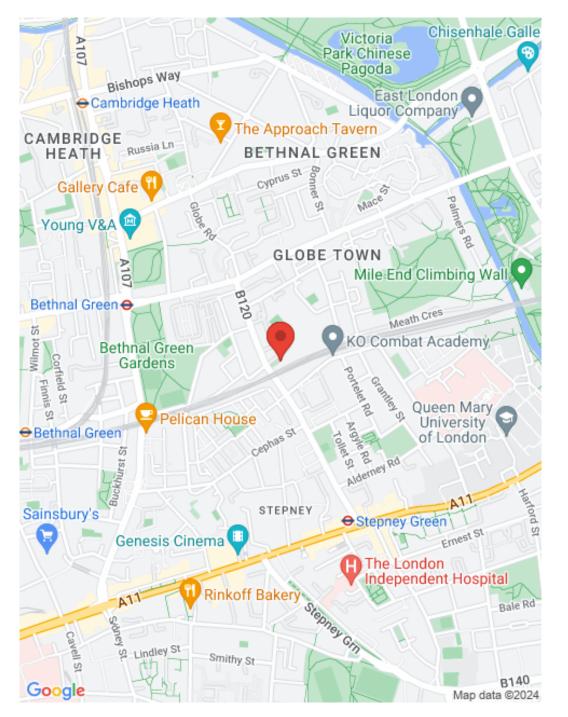








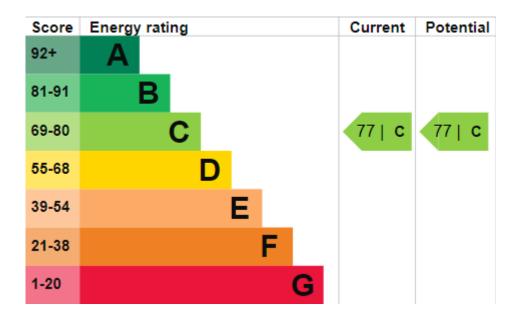




## Key features

Guide Price: £180,000 - £204,000 L/H. 60% shared ownership of this spacious onebedroom flat comes with an semi open plan kitchen, a parking space, and benefits from excellent transport links into the City, West End and Canary Wharf. This property is also available on full ownership on a guide price of £300,000 - £340,000 L/H.

- Double Bedroom
- Bright Interiors
- Semi-Open Plan Kitchen
- Entertaining Space
- Stepney Green Station
- Bethnal Green Underground / Overground
- Private Parking
- Nearby Amenities



## E ESTATEOLOGY

- **L** 020 3422 2333 **L** 020 3095 2333
- hello@estateology.com
- ♀ 25 Roman Road, Bethnal Green, London, E2 OHU
- ♀ 29th Floor, One Canada Square, Canary Wharf, London, E14 5DY

## © 2024 Estateology Company registration no. 9628198. Registered office: 555-557 Cranbrook Road, Gants Hill, Ilford, Essex, IG2 6HE

We have prepared these property particulars as a general guide to a broad description of the property. They are not intended to constitute part of an offer or contract. We have not carried out a structual survery and the services, appliances and specific fittings have not been tested. All photographs, measurements, floorplans and distances referred to are given as a guide only and should not be relied upon for the purchase of carpets or any other fixtures or fittings. Lease details, service charges and ground rent (where applicable) and council tax are given as a guide only and should be checked and confirmed by your Solicitor prior to exchange of contracts. The copyright of all details, photographs and floorplans remain exclusive to Estateology.



46.41 sqm / 499.55 sqft

m spec\*

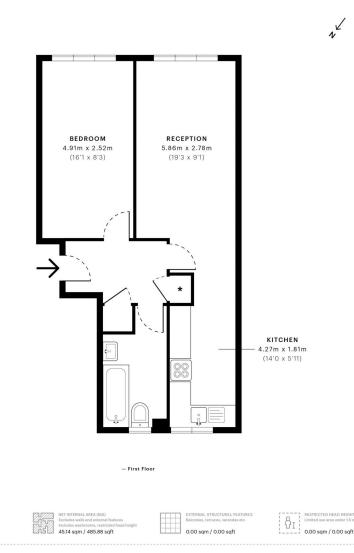
Verified 📀

RICS

Ashbee House, E2

CAPTURE DATE 04/02/2021 LASER SCAN POINTS 15,607,829

gross internal area 46.41 sqm / 499.55 sqft



Plots and gardens are illustrative only and excluded from all area calculations

All measurements shown for the individual room lengths and widths

IPMS 3B RESIDENTIAL 46.82 sqm / 503.97 sqft IPMS 3C RESIDENTIAL 45.64 sqm / 491.26 sqft

\*Excluded from measurements

SPEC ID 601a9632a4b8610db787c28